

SectorWise Growth Portfolio F

As of 2024-08-31

Fund Investment Objectives

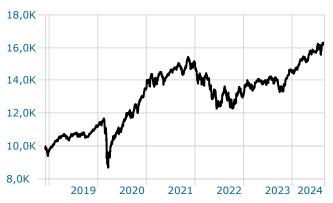
The Fund's investment objective is to produce long-term capital appreciation and some investment income by investing primarily in a diversified mix of mutual funds (which may include ETFs) which are Canadian, global or foreign fixed income and equity funds. The Fund shall obtain the above weightings by investing up to 100% of its net assets in the underlying funds (which may include ETFs and underlying funds managed by third parties or by RGP Investments or one of its affiliates or associates, in a manner consistent with Regulation 81- 102, including alternative mutual funds).

TOP HOLDINGS OF THE FUND

Portfolio Date: 2024-08-31	
Name	%
Dynamic Global Infrastructure Series O	6,88
Dynamic Financial Services Series O	6,84
Ci Cdn Lt Bond Cig5333	5,91
CI Global Alpha Innovators Corp Cl A	5,30
CI Global Health Sciences Corporate Cl I	5,16
BMO Money Market Fund ETF Series	4,89
Dynamic Global Real Estate Series O	4,67
Mackenzie Precious Metals O	4,02
Dynamic Energy Evolution I	3,56
CI Global Energy Corporate Class O	3,55
AGF Fixed Income Plus Fund - MF Series	3,01
Canoe Bond Advantage O	2,55
CI Alternative Diversified Opp I	2,00
Franklin Canadian Corporate Bond O	1,72
PIMCO Monthly Income ETF	1,67
Total number of securities in the portfolio	143
Asset in Top 10 Holdings	50,78%

GROWTH OF 10 000\$

Time Period: 2018-12-04 to 2024-08-31

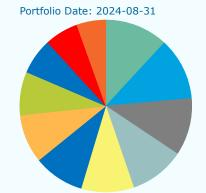


Source: Morningstar Direct

Inception Date	2018-11-30
Asset Under Management	\$ 79 701 063
Morningstar Category	Canada Fund Global Equity Balanced
Firm Name	RGP Investments
Auditor	Raymond Chabot Grant Thornton LLP
Custodian	CIBC Mellon

	Fund Code	Management Fee	NAV (Monthly)
SectorWise Growth Portfolio F	RGP503	0,90	14,74

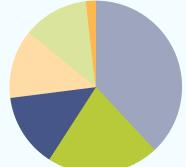
SECTOR



		%
•	Technology	11,9
•	Healthcare	11,7
•	Utilities	10,8
•	Industrials	10,4
	Consumer	9,9
•	Materials	9,5
•	Consumer Defensive	9,1
•	Financial	8,2
•	Energy	6,8
•	Real Estate	6,3
•	Communication	5,5
	Total	100,0

ASSET ALLOCATION

Portfolio Date: 2024-08-31



Total	100,0
Cash	1,8
Fixed Income	12,3
Other	12,9
Canadian Equity	13,9
International Equity	21,1
U.S. Equity	38,1
	%

As of 2024-08-31

COMPOUNDED ANNUAL RETURN

••••					
1 Mo	0,6% 3,6% 8,2%	1 Yr	15,2%		8,7%
3 Мо	3,6%	2 Yr	12,2%	10 Yr	_
6 Mo	8,2%	3 Yr	2,8%	15 Yr	_

RETURN SINCE INCEPTION					8,84%
CALENDAR YEAR RETURN					
2015	_	2018	_	2021	11,7%
2016	_	2019	14,4%	2022	-13,4%
2017	_	2020	20,8%	2023	12,1%
			,,,,,,,,,,,,,,,,,,,,,,,,,,,,,,,,,,,,,,,	2024 (YTD)	11,4%

Notice - Fund price and profile

The financial information displayed on this website are provided by Morningstar Inc. The contents are provided for informational purposes only. No representations or warranties, express or implied, are made by Morningstar or RGO Investments in connection with the exactitude, quality or completeness of such information and data.

Morningstar data is owned by Morningstar. © 2020 Morningstar. All Rights Reserved. The information contained herein: (1) is proprietary to Morningstar and/or its content providers; (2) may not be copied or distributed; and (3) is not warranted to be accurate, complete or timely. Neither Morningstar nor its content providers are responsible for any damages or losses arising from any use of this information. Past performance is not a guarantee of future results.

RGP Investments Funds investment instructions received before 4:00 p.m. (Eastern Time Zone), on a day the Toronto Stock Exchange is open for business ("valuation date"), are carried out at the price in effect on that day. Instructions received after 4:00 PM (Eastern Time Zone), will be processed at the next valuation date's price.

The RGP Investments Funds are not guaranteed, their value fluctuates frequently, and their past performance is not indicative of their future returns. Please read the fund's prospectus or Fund Facts document before investing. Investors will pay management fees and expenses may pay commissions or trailing commissions. Investors may experience a gain or loss.

The indicated rates of return are the historical annual compounded total returns including changes in unit value and the reinvestment of all distributions and do not take into account sales, redemption, distribution, optional charges, or income taxes payable by any securityholder that would have reduced returns. The value of mutual funds change frequently and past performance may not be repeated.

Graphs are only used to illustrate the effects of the compound growth rate and do not reflect future values of any fund or returns on investment of any fund.

Assets allocation may total greater than/less than 100% due to rounding effects.

FundGrade A+® is used with permission from Fundata Canada Inc., all rights reserved. The FundGrade A+® Awards are presented annually by Fundata Canada Inc. to Canadian investment funds that achieve consistently high FundGrade scores through an entire calendar year. The FundGrade A+® calculation is supplemental to the monthly FundGrade ratings and is calculated at the end of each calendar year. The FundGrade rating system evaluates funds based on their risk-adjusted performance, measured by Sharpe Ratio, Sortino Ratio and Information Ratio. The score for each ratio is calculated individually, covering all time periods from 2 to 10 years. The scores are then equally weighted in calculating a monthly FundGrade rating.

The FundGrade ratings are divided between five tranches from "A Grade" (superior performance) to "E Grade" (lower performance). The top 10% of funds earn an A Grade; the next 20% of funds earn a B Grade; the next 40% of funds earn a C Grade; the next 20% of funds receive a D Grade; and the lowest 10% of funds receive an E Grade. To be eligible, a fund must have received a FundGrade rating every month in the previous year. The FundGrade A+® uses a GPA (Grade Point Average) style calculation, where each monthly FundGrade rating from "A" to "E" receives a score from 4 to 0, respectively. A fund's average score for the year determines its GPA. Any fund with a GPA of 3.5 or greater is awarded a FundGrade A+® Award. The FundGrade grades are subject to change each month. For more information, please see the web site www.FundGradeAwards.com. Although Fundata makes every effort to ensure the accuracy and reliability of the data contained herein, the accuracy is not guaranteed by Fundata.

RGP Investments 2020. All Rights Reserved. (TM) Trademark of R.E.G.A.R. Investment Management Inc.

Source: Morningstar Direct